Smoking and the Use of All Tobacco Products are **Prohibited on** the Soccer Field

POST 5 MINE RESCUE CONTEST DAY 2



AUGUST 14, 2013 Mylan Park MORGANTOWN, WEST VIRGINIA

2013 Post 5 Mine Rescue Contest Day 2 Statement

Welcome to the Ace-In-The-Hole Mine, and thank you for responding to This mine is currently only a one section mine our emergency. developed off a two-compartment shaft and a belt slope. We had a three man maintenance crew go in to the mine this weekend to work on the continuous miner on the 1 West Section. When I came to the mine a little while ago, the outside man said he had just heard a loud boom and saw the explosion doors open then close again. We tried to contact the miners on the 1 West Section with no success. We immediately contacted State and Federal authorities and Mine Rescue Teams. A mine rescue team began exploring the 1 West Section but only made it to the 5th break when one of their members became sick and the team returned to the surface. The team reported that there was ventilation to the 5th break with the air coming in the No. 3 entry, short-circuiting through the crosscut and returning out the No. 1 entry. We will establish a Fresh Air Base at that location, and you will begin your exploration of the 1 West Section at that point.

The fan is operating, cannot be stopped, stalled or reversed. The briefing officer's designated area is located in the fresh air base. The briefing officer's area becomes a self-contained, airtight chamber when the door is closed. To accomplish this, attach the curtain on the briefing officer's blind on both sides.

The mine is walking height, and we have encountered adverse roof conditions, water and methane. All electrical circuits have been deenergized, locked and tagged out inby the fresh air base.

You will have a maximum of 80 minutes to work the problem. Mine maps (up-to-date as of the end of the last production shift) and the written problem will be given to you when you arrive at the Fresh Air Base and are ready to begin.

Good Luck

2013 Post 5 Mine Rescue Contest Day 2 Problem (Written Instructions)

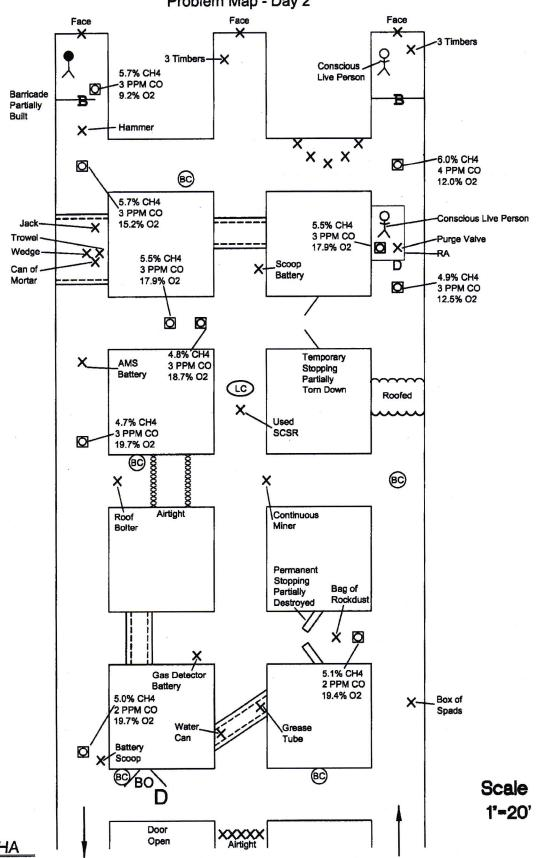
EXPLORE ALL AREAS OF THE MINE THAT CAN BE SAFELY EXPLORED

ACCOUNT FOR ALL MISSING MINERS
AND BRING SURVIVORS TO THE FRESH
AIR BASE

THE TEAM MAY NOT CARRY MORE
THAN TWO (2) BRATTICE CLOTHS AT
ANY ONE TIME

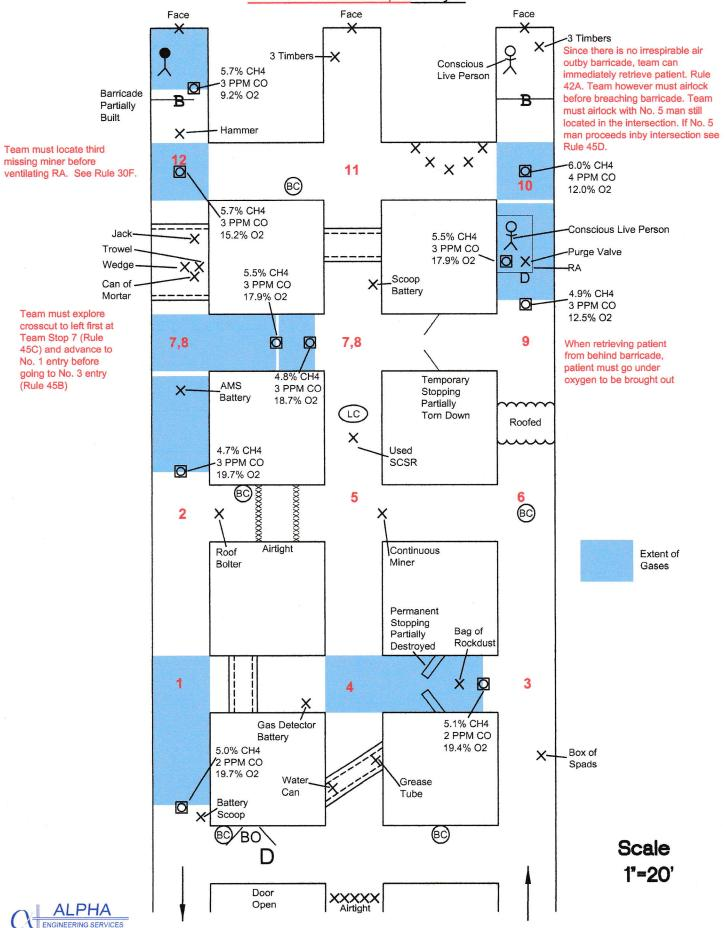
YOU HAVE A MAXIMUM OF 80 MINUTES TO WORK THE PROBLEM

2013 Post 5 Mine Rescue Contest Problem Map - Day 2



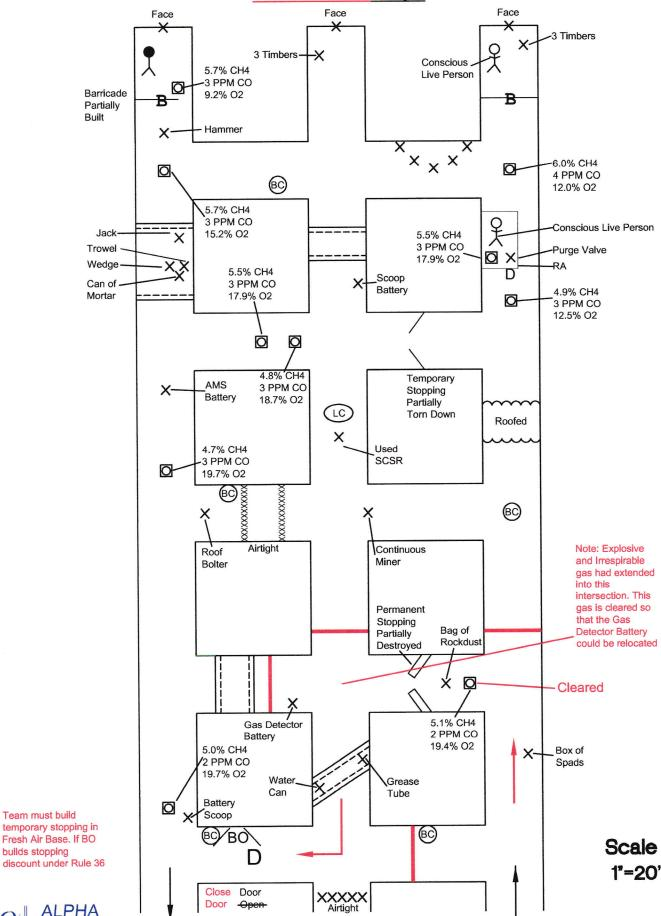
2013 Post 5 Mine Rescue Contest

Possible Team Stops - Day 2



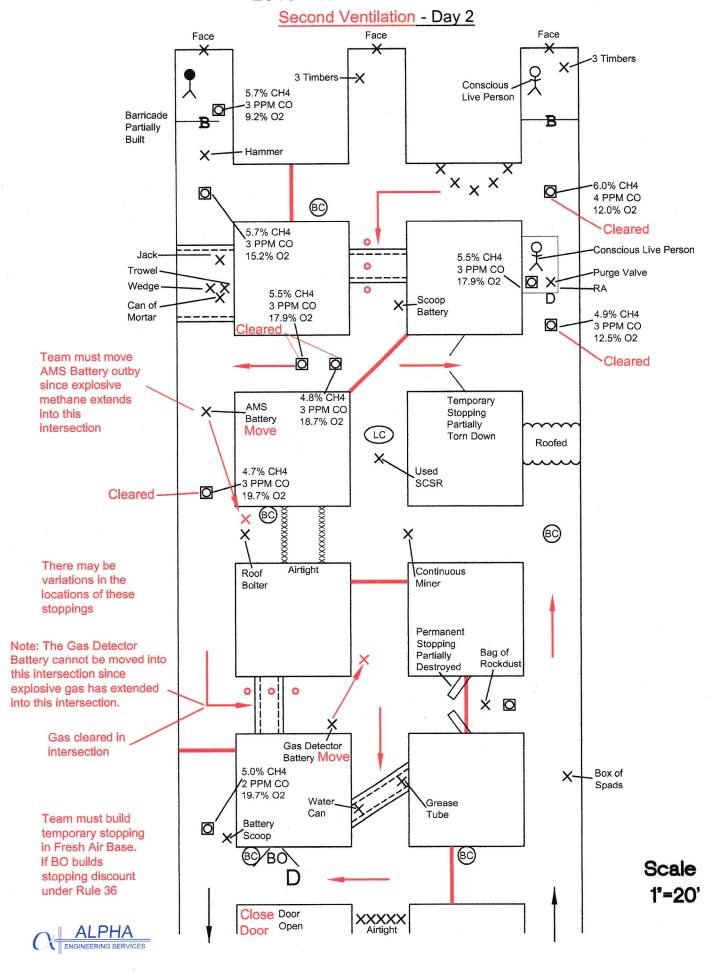
GT CH4-O2-CO Test D&I Date & Initials - Day 2 R&R Roof & Rib Test Face Face Face GT X R&R GT X R&R -3 Timbers 3 Timbers Conscious 5.7% CH4 Live Person 3 PPM CO Barricade 9.2% 02 GT BOA Partially Built Hammer 6.0% CH4 GT 0 O. 4 PPM CO BC 12.0% O2 GT 5.7% CH4 D&IGTR&R 3 РРМ СО D&I R&R Conscious Live Person Jack 15.2% O2 5.5% CH4 3 PPM CO Trowel Purge Valve 17.9% O2 Wedge D&I R&R -RA 5.5% CH4 D&I D Scoop 3 PPM CO Can of Battery 4.9% CH4 Mortar 17.9% O2 GT O 3 РРМ СО GT GTD&I R&R 12.5% O2 GT D&I 0 0 GT 4.8% CH4 GT Temporary AMS 3 PPM CO Stopping X-Battery 18.7% O2 Partially (LC) Torn Down Roofed 4.7% CH4 Used SCSR 3 PPM CO GTO 19.7% O2 GT GT (BC) GT Roof Airtight Continuous Miner Bolter Permanent Stopping Bag of Partially GT Rockdust Destroyed GT GT GT 5.1% CH4 Gas Detector 2 PPM CO Battery 19.4% O2 5.0% CH4 Box of 2 PPM CO Spads 19.7% O2 Water Grease Can Tube GT Battery Scoop GT (BC) Scale 1"=20" Door Open

First Ventilation - Day 2



builds stopping

2013 Post 5 Mine Rescue Contest



Patient in RA Statement

Help, get me out of this sardine can. Did you find my other buddies yet?

Day 2

Patient behind Barricade

Help get me out. There is a face behind me.

2013 Post 5 Mine Rescue Contest

No	No
Show	
Ventilation Structures left	
intact when	Captain's
clock was stopped	Initials
ВО	Cacla
D	Scale 1"=20'
Door	
ALPHA Door XXXXX Airtight	1 -20

Brattice Cloth Found in Problem

- Brattice Cloth attached on both sides of an entry or crosscut will represent: Intact permanent or temporary stoppings, or stoppings with door closed. The placard will specifically identify the structure.
- Brattice Cloth attached only on one side of entry or crosscut will represent: Permanent or temporary stoppings not intact, damaged or partially destroyed, or stoppings with doors open. The placard will specifically identify the structure.
- A brattice cloth lying across an entry or crosscut with neither end attached will represent a completely destroyed permanent or temporary stopping. The material may be used to build a temporary stopping. The placard will specifically identify the structure.
- ❖ Each Brattice Cloth is provided with a date board. ALL D&I's REQUIRED BY THE RULES FOR STOPPINGS, OVERCASTS, ETC. SHALL BE LOCATED ON THE DATE BOARDS.
- Barricades and overcasts may be constructed using the typical brattice frames and brattice cloths or new short brattice cloths. Overcasts and barricades cannot be dismantled.
- * A <u>team</u> may only carry two Brattice Cloths at any one time.

Conditions such as caved areas, unsafe roof areas, bodies of water, will extend rib to rib, perpendicular to team travel unless otherwise indicated by ribbon.